ZEP - 6615X CW

6605X - LED 300 W



Type: Profile spot
Source: LED 300 W
Optics: 11° to 26° zoom

• Colour temperature: Cool White

Enhanced performance for the new ZEP member!

Combining power with a smooth flat beam, the new ZEP 660 SX LED profile spot can be used as a direct complement or replacement for traditional 1k or 2k units but uses only 300W of long life LED power resulting in huge cost saving. Designed with Robert Juliat's trademark qualities of ergonomic perfection, optical and mechanical excellence, ZEP features an excellent colour rendering index and suit every application from the smallest theatre to the largest spectacular.

Features

- Multi-function double gate: simultaneous use of gobos and iris. Sharp focus of both gobo and shutter
- Shutter gate: up to 8 shutters. Remove shutters for easy maintenance or tuck fully inside gate for secure transport
- User-friendly shutter-lock system: secures shutters' setting in any circumstances (locking efficient up to 4 shutters)
- Universal gobo holder: a-size plastic, glass and metal gobo
- 90° rotating lens tube / gate / front accessories holder: rotation of the projected image is always possible no need to move the yoke
- Internal glass filter holder: long term use of durable coloured, dichroic or textured glass
- Internal glass filter holder: long term use of durable coloured, dichroic and textured glass or gels
- Easy setup: locally and remotely by RDM protocol integrated display
- DMX: 8 or 16 bits dimming and strobe function
- Parameters: adjustable curves and response thru 4-button display with automatic light switch-off
- Control: local, DMX, wireless DMX (option)
- Easy focus reference: graduated scale on side of lantern; fast and easy refocusing

Optical

- Very long-life lamp source: 50 000 hours Lumen maintenance greater than 70% after 50 000 hours
- Coated double condenser optical system: for exceptional optical quality
- Variable zoom optics: sharp focus at every beam angle.
 Independent control of image size and focus. Focus handles on both sides
- Electronic dimmer: dimming without clipping or cut-out at low intensity levels; high quality smoothing

Construction

- Made in France: fully manufactured in Robert Juliat premises retaining complete control over all aspects of quality
- PSÚ: built-in electronic flicker-free power supply for easy, plug-and-play installation
- Power connectors: neutrik® powerCON TRUE1 IN and OUT connectors for daisy chaining
- Silent-running cooling fans: ideal for TV studios and opera houses
- Electronic thermal management system: ensures maximum performance of the system without any risk of overheating
- Bodywork: strong sheet metal construction for durability
- Captive knobs and handles: additional security when working at height or in transit
- Spare parts and accessories: uniform across the tungsten, discharge or LED range, reducing running costs
- Easy access to all parts: easy cleaning and maintenance



Lamp type: LEDPower: 250 W

LED specifications	Power [*]	Lumen output	Colour temperature [*]	Life*	CRI' (min)
SUHD60 V2 CW (RJ / Osram)	250 W	22 900 lm	5700K	46 000 h	92

(*) manufacturer's data

Optics

Characteristics

• Type: Zoom

• Beam range: 11° to 26° • Focal length: 173 - 415 mm

Gel filter

• Shape: Square

• Standard size: 180x180 mm (7.1x7.1 in)

• Optional size: 185x185 mm (7.3x7.3 in)

Gobo

• Size: A

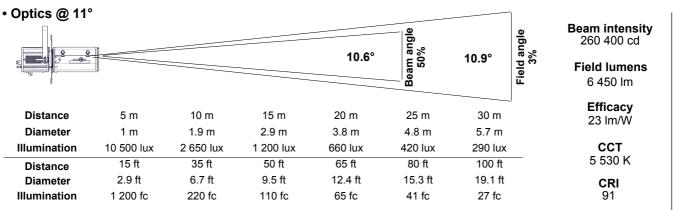
• Material: Metal Glass

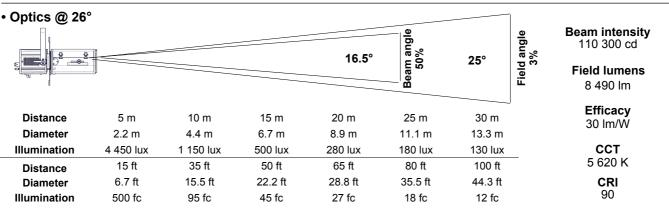




Photometrics

with SUHD60 V2 CW (RJ / Osram) source





Remote control

• Data protocol: USITT DMX512-A

RDM / Art-Net / sACN

• Data IN connector: 5 pins XLR male

• Data OUT connector 5 pins XLR female

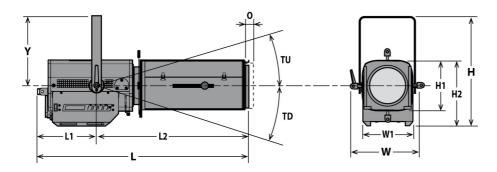




DMX chart:

• DIVIX CHart:		
Mode 1 (1 channels)	Mode 2 (4 channels)	Mode 3 (5 channels)
Dimmer	Dimmer	Dimmer
	Dimmer fine	Dimmer fine
	-	-
	Strobe	Strobe
		Dimmer master

Dimensions and weight



18 kg (39.6 lbs) Weight:

Height	Length	Width	Yoke	Tilt	Option
H= 447 mm (17.6 in) H1= 208 mm (8.2 in) H2= 268 mm (10.6 in)	L= 902 mm (35.5 in) L1= 241 mm (9.5 in) L2= 661 mm (26 in)	W= 330 mm (13 in) W1= 208 mm (8.2 in)	Y= 280 mm (11 in)	TU= 60° TD= 90°	O= 25 mm (1 in)

Shipping

20.4 kg (44.9 lbs) • Weight :

• Volume : .16 m³ (5.65 ft³)

Installation

• Minimum distance to illuminated surface: 0.7 m (2.3 ft)

· Operating position:





Warranty

• Period: 2 years See General Sales Condition on website

Approvals



Construction

· Housing: Steel sheet - Aluminium

• Colour: Black

· Cooling: Low noise variable fan

Maximum ambient temperature (Ta): 40°C (104°F)
 Maximum case temperature (Tc): 70°C (158°F)
 Total heat dissipation: 1 126 BTU/h

Protection rating: 20

Electrical compatibility

• 220/230 V - 50 Hz • 220 V - 60 Hz • 100 V - 50 Hz • 245 V - 50 Hz • 110/120 V - 60 Hz • 100 V - 60 Hz

Selector: automatic detection • 208 V - 60 Hz

Power input



- Type: removeable power cord with Neutrik powerCON TRUE1 connector (included)
- Cable: H07RNF 3G1.5 • Length: 3 m (9,8 ft)
- Power connector: CEE 7/7 (2P+E NF/Schuko)

Power consumption

Voltage	Frequency	Current	Power	Power factor	
230 V	50 Hz	1.5 A	330 W	0,96	
120 V	60 Hz	2.8 A	330 W	0,9	
100 V	60 Hz	3.3 A	330 W	0,9	

Power Supply Unit

• PSU: Internal - Electronic PSU - Flicker free with PFC

• Control: Local / DMX

• Protection: Mains: 4A 1P1D breaker - UL /

• Power thru: Neutrik powerCON TRUE1 - Maximum of 10 units (230 V) / 5 units (120 V)

Wiodei		
661SX CW	LED 300 W Profile spot - 661SX CW ZEP - Cool White - 11/26°	
Options		
LT-Profile	Licht-Technik motorisation controlled by DMX: Pan, tilt, zoom, focus, 4 shutters, colour changer	

LT-Profile	Licht-Technik motorisation controlled by DMX: Pan, tilt, zoom, focus, 4 shutters, colour changer
CAV600E	Double slot front cassette for 185x185mm accessories
CAV600	Double slot front cassette for 180x180mm accessories
PCP1716A	16A blue 2P+E 6h IEC60309 power connector
W-DMX/Z	W-DMX wireless DMX

Accessories

D8	Shutter for SX series 4 included	
PF500M2	180x180mm metal filter holder 1 included	
SGUX	Universal "A" size gobo-holder (metal, glass, frosted glass) 1 included	
IWSX755	Drop-in iris (monoplane) with holder - Weight: ,26 Kg	000
G500	180x180mm safety grid	
CAV600A	Double slot front cassette for 180x180mm accessories - Weight: ,43 Kg	
CAV600AE	Double slot front cassette for 185x185mm accessories - Weight: ,45 Kg	
RPF613	180x180mm front extension cassette for 215x215mm accessories without fan (recommended for dark colours on 613SX/663SX) - Weight: 1,5 Kg	
RPF613E	180x180mm front extension cassette for 245x245mm accessories without fan (recommended for dark colours on 613SX)	
VD120	120x120mm frosted glass	
FCD600	Angled yoke	

876	Hook clamp 40x10mm with 28mm M10 screw for Ø35 to 50mm pipes - SWL: 50Kg - Weight: 1,25 Kg	
880	Hook clamp 40x10mm with 28mm M10 screw for Ø50 to 63mm pipes - SWL: 50Kg - Weight: 1,36 Kg	
CS2	Safety cable Ø3 mm L= 600mm - SWL: 75 Kg	